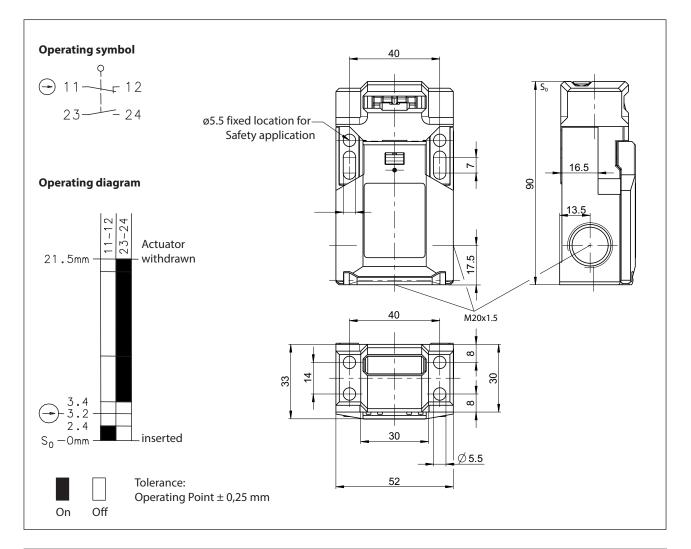


Safety switch

Series SK

Description SK-U1Z

Article number 6016119181



Electrical Data		
Rated insulation voltage	U _i	250 V AC
Conv. thermal current	I_{the}	10 A
Utilization category		AC-15, U _e /I _e 240 V / 3 A DC-13, U _e /I _e 24 V / 4 A
Direct opening action	Θ	according to IEC/EN 60947-5-1, Annex K
Short-circuit protective device		Fuse 10 A gG
Protection class		II
Electrical life (90%)		$8,0 \times 10^5$ switching cycles (at DC-13; 24 V; le2 = 1.0 A at frequency 60/min)

BERNSTEIN AG . Hans-Bernstein-Straße 1 . 32457 Porta Westfalica . www.bernstein.eu

The technical datasheet corresponds to the technical state as of 2023-07-06 and will not be removed in case of changes.

Technical Data

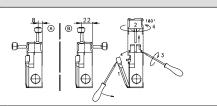


Mechanical data	
Enclosure	Polyamid PA6 GF FR (UL94-V0)
Cover	Polyamid PA66/6 GF FR (UL94-V0)
Extraction force	10 N
Ambient air temperature	-30 °C +80 °C
Contact type	1 NC, 1 NO (Zb)
Mechanical life	1 x 10 ⁶ switching cycles
Switching frequency	≤ 30 / min.
Assembly	2 x M5
Connection	4 screw connections (M3,5)
Conductor cross-sections	0,5 1,5 mm ² (solid or stranded wire with ferrules)
Cable entrance	3 x M20 x 1,5
Weight	≈ 0,12 kg
Installation position	operator definable
Protection type	IP65 acc. to IEC/EN 60529

Characteristics for functional safety	
B10 _d - NC contact	2×10^{6} switching cycles (at DC-13; 24 V; $I_{e2} = 0,1$ A)
B10 _d - NC contact	1,9 x 10 ⁶ switching cycles (at DC-13; 24 V; le2 = 1,0 A at frequency 60/min)
B10 _d - NO contact	0.5×10^6 switching cycles (at DC-13; 24 V; $I_{e2} = 0.1$ A)

Actuation

Turning the cap (pos A/B) allows 4 different directions of drive. Cover (1) has to be opened before turning the cap (2). Insert the screwdriver into the gap between housing and cap and turn until the cap snaps off. Remove the cap, turn it 180° (4), latch it into the housing and close the cover.



Standards	
	DIN EN 60947-5-1
	DIN EN ISO 13849-1
	DIN EN ISO 14119

EU Conformity

acc. to directive 2006/42/EC (Machinery Directive)

UK Conformity

Supply of Machinery (Safety) Regulations 2008, 2008 No. 1597

Approvals

	TÜV Rheinland, Product Safety
(_c CSA _{us} A300 (same polarity)
(CCC

Technical Data



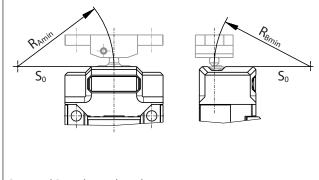
Notes

The specified degree of protection (IP code) of the safety switch only applies when the cover is closed and an at least equivalent cable gland with corresponding cable or corresponding cable coupling is used.

The arrangement and fastening of the safety switch and actuator must be carried out in accordance with DIN EN ISO 14119. With radius actuation, the mechanical service life may be reduced.

The minimum radii can be found in the data sheet of the respective actuator or in the operating and mounting instructions of the switchgear and apply to a pivot point on the level of the upper edge of the enclosure S_0 .

The actuator slot that is not used must be closed by the cover.



 $R_{\mbox{\scriptsize Amin}}$ and $R_{\mbox{\scriptsize Bmin}}$ depend on the actuator. Applies accordingly also to lateral retraction directions.